Limit Theorems for Patterns in Ranked Tree-Child Networks

Michael Fuchs, Hexuan Liu, Tsan-Cheng Yu*
Department of Mathematical Sciences
National Chengchi University
Taipei 116
Taiwan

March 23, 2023

Abstract

We prove limit laws for the number of occurrences of a pattern on the fringe of a ranked tree-child network which is picked uniformly at random. Our results extend the limit law for cherries proved by Bienvenu et al. (2022). For patterns of height 1 and 2, we show that they either occur frequently (mean is asymptotically linear and limit law is normal) or sporadically (mean is asymptotically constant and limit law is Poisson) or not all (mean tends to 0 and limit law is degenerate). We expect that these are the only possible limit laws for any fringe pattern.

Keywords: Phylogenetic network, tree-child network, ranked tree-child network, pattern, limit law, method of moments.

Mathematics subject classification (2020): 05C20, 60C05, 60F05, 92D15.

1 Introduction

Studying properties of shape statistics for random models that are used to describe the evolutionary relationship between species is an important topic in biology. For *phylogenetic trees*, which are used to model *non-reticulate evolution*, many such studies have been performed and the stochastic behavior of, e.g., pattern counts are known in great detail; see [4, 6, 7, 8, 15, 17, 19, 21, 22]. On the other hand, for *phylogenetic networks*, which are used to model *reticulate evolution*, very little is known about the number of occurrences of patterns when the networks from a given class are randomly sampled. This is due to the fact that even counting questions for phylogenetic networks from a given class were still open until recently; see [3, 5, 18, 10, 12, 13, 14, 20] for progress on counting questions for some of the major classes of phylogenetic networks.

One idea which made the above mentioned counting questions easier and also allowed the investigation of stochastic properties of shape parameters was the idea of ranking phylogenetic networks; see [1]. (In fact, as argued in [1], ranked networks might be more important from a practical point of view because these networks are obtained from an evolution process; see the definition below.) More precisely, the author of [1] defined *ranked tree-child networks* and proved several results for them, e.g., they obtained a Poisson limit law for the number of cherries when a network is sampled uniformly at random. This is, as far as we know, the first limit result for the number of occurrences of a pattern in phylogenetic networks. (Note that cherries were also the first pattern for which a limit law was proved for phylogenetic trees; see [19].)

^{*}Supported by NSTC under the research grant NSTC-111-2115-M-004-002-MY2.

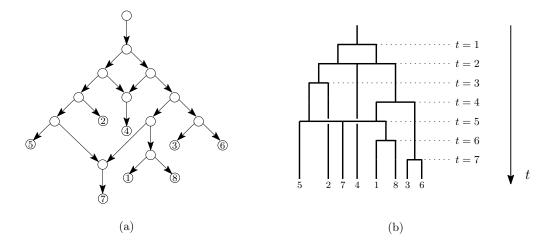


Figure 1: (a) A phylogenetic network which satisfies the tree-child property and is rankable; (b) The rankable tree-child network from (a) with a ranking.

The main goal of this work is to study limit laws for the number of occurrences of other patterns on the fringe of ranked tree-child networks. Our results might give an indication of what to expect when studying patterns for other classes of phylogenetic networks.

Before explaining our results, we give definitions and recall previous results. We start with the definition of a (rooted, binary) phylogenetic network which is a directed acyclic graph (DAG) without double edges such that every node falls into one of the following four categories:

- A (unique) *root* which has in-degree 0 and out-degree 1;
- Leaves which have in-degree 1 and out-degree 0 and which are bijectively labeled by $\{1, \ldots, n\}$ where n is their number;
- Tree nodes which are nodes of in-degree 1 and out-degree 2;
- Reticulation nodes which are nodes of in-degree 2 and out-degree 1.

See Figure 1-(a) for an example. In fact, the network from this figure is even a *tree-child network*.

Definition 1. A phylogenetic network is called tree-child network if every non-leaf node has at least one child which is not a reticulation node.

For a tree-child network, we call a tree-node a *branching event* and a reticulation node with its two parents a *reticulation event*; see Figure 2 for the graphical depiction of these two events that we are going to use in the sequel. (Vertical edges in this depiction are subsequently be called *lineages*.)

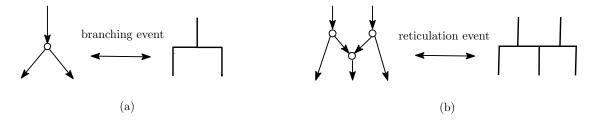


Figure 2: The branching and reticulation event used in the construction of ranked tree-child networks.

The main object in this paper are ranked tree-child networks which are defined next.

Definition 2. A tree-child network is called rankable if it has recursively evolved starting from a branching event by attaching in each step either a branching event or a reticulation event. A rankable tree-child network together with a ranking of its events is called a ranked tree-child network.

See Figure 1-(b) for an example of a ranked tree-child network.

Ranked tree-child networks have been introduced in [1] where the authors proved a wealth of combinatorial and stochastic properties about them. Two of these properties concern the number of occurrences of patterns in a ranked tree-child network which is picked uniformly at random from all ranked tree-child networks with n leaves. (We call such a network a random ranked tree-child network in the sequel.) To recall these results, we need two definitions. First, a cherry is a tree node with both children leaves (or equivalently, a branching event with both outgoing lineages external); a trident is a branching event with all three outgoing lineages external. For instance, in the ranked tree-child network from Figure 1-(b), there are 2 cherries and no trident.

Denote by C_n (resp. T_n) the number of cherries (resp. tridents) in a random ranked tree-child network with n leaves. The following limit law result was proved in [1] for C_n : as $n \to \infty$, C_n weakly converges to the Poisson distribution with parameter 1/4, i.e.,

$$C_n \xrightarrow{d} \text{Poisson}(1/4), \qquad (n \to \infty).$$
 (1)

On the other hand, for the number of tridents, the authors in [1] just proved a weak law of large numbers:

$$\frac{T_n}{n} \xrightarrow{\mathbb{P}} \frac{1}{7}, \qquad (n \to \infty), \tag{2}$$

where $\stackrel{\mathbb{P}}{\longrightarrow}$ denotes convergence in probability. Our first result improves this to a central limit theorem.

Theorem 1. For the number of tridents T_n in a random ranked tree-child network with n leaves, we have

$$\frac{T_n - n/7}{\sqrt{24n/637}} \xrightarrow{d} N(0,1), \qquad (n \to \infty), \tag{3}$$

where N(0,1) denotes the standard normal distribution.

Note that (1) and (3) are all the limit laws of patterns of height 1, where the height is defined as the number of steps in the evolution process from the definition of ranked tree-child networks. We next turn to all patterns of height 2 which are listed in Figure 3. For the number of occurrences of these patterns in random ranked tree-child networks with n leaves, we have the following result.

Theorem 2. Denote by X_n the number of occurrences of a (fixed) pattern of height 2 in a random ranked tree-child networks with n leaves. Then, we have the following limit law results.

(A) For the patterns in Figure 3-(a), we have that the limit law of X_n is degenerate. More precisely, we have the following L_1 -convergence result:

$$X_n \xrightarrow{L_1} 0, \qquad (n \to \infty).$$

(B) For the patterns in Figure 3-(b), we have

$$X_n \stackrel{d}{\longrightarrow} \text{Poisson}(\lambda), \qquad (n \to \infty),$$

where

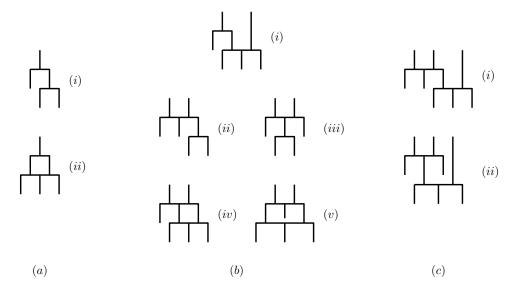


Figure 3: All patterns of height 2. The number of occurrences of these patterns in a ranked tree-child network with a large number of leaves is as follows: (a) These two do not occur; (b) These five occur only sporadically; (c) These two occur frequently. (For details see Theorem 2.)

(C) For the patterns in Figure 3-(c), we have

$$\frac{X_n - \mu n}{\sigma \sqrt{n}} \xrightarrow{d} N(0, 1), \qquad (n \to \infty),$$

where $(\mu, \sigma^2) = (4/77, 4575916/137582445)$ and $(\mu, \sigma^2) = (2/77, 2930764/137582445)$ for the patterns from Figure 3-(c-i) and Figure 3-(c-ii), respectively.

Thus, the only possible limit laws for patterns of height 1 and height 2 are either the normal law or the Poisson law or the degenerate law. In fact, we believe that these are the only possible limit laws for the occurrence of any (fixed) pattern; see the discussion in Section 4. Note that is a very different behavior from the one observed for patterns in random phylogenetic trees which are all known to be asymptotically normally distributed; see [4].

We conclude the introduction by (briefly) explaining the proof of the above two theorems and at the same time presenting an outline of the paper. The proofs use the same strategy that was used for (1) in [1], namely, coupling with a Markov chain and applying the method of moments. In addition, an important step in the proof of Theorem 1 (as well as in the central limit theorems of Theorem 2) is *shifting-the-mean* which considerably reduces the complexity of computing higher central moments. The proof of Theorem 1 is presented in the next section. The proof of Theorem 2, which is given in Section 3, is more demanding since for all patterns from Figure 3 except for the cases (b-i), (c-i) and (c-ii), we need to consider the pattern together with another pattern to be able to compute moments; for the remaining cases, namely, Figure 3-(b-i), (c-i) and (c-ii), we need to consider each of them with two more patterns (one of which is a pattern of height 3) and the description of the Markov chain requires many cases; this makes the computation of the moments complicated (and thus the computations are done with the help of Maple; see [11] for a combined Maple sheet containing all codes used in the proofs of this paper). The paper is concluded with some remarks in Section 4.

2 Patterns of Height 1

In this section, we are going to prove Theorem 1. Before doing so, we need some preliminaries.

First, we recall a random process from [1] (which was called *forward construction* in that paper). Start with a branching event and recursively attach in each consecutive step either a branching or a reticulation event. This is done as follows: in the $\ell-1$ -st step a tuple (ℓ_1,ℓ_2) of the ℓ external lineages is picked uniformly at random and a branching event is attached to the lineage ℓ_1 if $\ell_1=\ell_2$ or a reticulation event with incoming lineages ℓ_1 and ℓ_2 is created if $\ell_1\neq\ell_2$. The process stops if n external lineages are created. Note that the resulting network is *not* a ranked tree-child network since (a) leaves are not labeled and (b) an order of the incoming lineages of a reticulation event has been fixed. However, it was proved in [1] that the random variable counting the number of tridents (or more generally any pattern) in the network resulting from the the above process has the same distribution as the corresponding random variable in random ranked tree-child networks.

By analyzing what happens with the number of tridents by performing one more step in the above construction, the authors in [1] obtained the following result.

Lemma 1 (Bienvenu et al.; [1]). Define a Markov process by $T_2 = 0$ and

$$(T_{n+1}|T_n = j) = \begin{cases} j-1, & \text{with probability } \frac{3j(3j-2)}{n^2}; \\ j, & \text{with probability } 1 - \frac{3j(3j-2) + (n-3j)(n-3j-1)}{n^2}; \\ j+1, & \text{with probability } \frac{(n-3j)(n-3j-1)}{n^2}. \end{cases}$$
(4)

Then, T_n has the same distribution as the number of tridents in a random ranked tree-child network with n leaves.

This was then used to compute the mean and variance of T_n (which then in turn implied (2)). Since we need the result for the mean, we recall it below.

Lemma 2 (Bienvenu et al.; [1]). Let $\mu_n := \mathbb{E}(T_n)$. Then, μ_n satisfies the recurrence

$$\mu_{n+1} = \left(1 - \frac{3}{n}\right)^2 \mu_n + 1 - \frac{1}{n}$$

whose solution is given by

$$\mu_n = \frac{(15n^3 - 85n^2 + 144n - 71)n}{105(n-1)(n-2)(n-3)}, \qquad (n \ge 4).$$
 (5)

Note that this result gives that $\mu_n \sim n/7$ as $n \to \infty$. An asymptotic expansion for the variance was also obtained in [1] by first computing the second moment (which also satisfies a similar first-order recurrence as the mean) and then using the definition of the variance. It is actually easier to work directly with the variance which also satisfies a similar recurrence as the mean. (The reason why this is easier is that it already incorporates the cancellations which arise from $\mathbb{E}(T_n^2) \sim (\mathbb{E}(T_n))^2$; this method is the *shifting-the-mean* method mentioned in the last paragraph of the previous section.) Moreover, this also extends to higher moments.

More precisely, we define

$$\phi_{n,m} := \mathbb{E}(T_n - \mu_n)^m.$$

Then, this sequence satisfies the following recurrence.

Lemma 3. For $m \geq 2$, we have

$$\phi_{n+1,m} = \left(1 - \frac{3m}{n}\right)^2 \phi_{n,m} + \psi_{n,m}$$

with

$$\psi_{n,m} = \sum_{j=0}^{m-1} \phi_{n,j} \Lambda_j(n),$$

where $\Lambda_j(n)$ admits the complete asymptotic expansion

$$\Lambda_j(n) \sim \sum_{\ell=0}^{\infty} \frac{\lambda_{j,\ell}}{n^{\ell}}, \qquad (n \to \infty)$$

with $\lambda_{j,\ell} \in \mathbb{R}$; in particular, $\lambda_{m-1,0} = 0$ and

$$\lambda_{m-2,0} = \binom{m}{2} \times \frac{24}{49}.$$

Proof. Set $\bar{T}_n := T_n - \mu_n$, so that $\phi_{n,m} = \mathbb{E}(\bar{T}_n^m)$. From (4), we have

$$\phi_{n+1,m} = \mathbb{E}(\bar{T}_n + \mu_n - \mu_{n+1} - 1)^m \frac{3(\bar{T}_n + \mu_n)(3(\bar{T}_n + \mu_n) - 2)}{n^2}$$

$$+ \mathbb{E}(\bar{T}_n + \mu_n - \mu_{n+1})^m$$

$$\times \left(1 - \frac{3(\bar{T}_n + \mu_n)(3(\bar{T}_n + \mu_n) - 2) + (n - 3(\bar{T}_n + \mu_n))(n - 3(\bar{T}_n + \mu_n) - 1)}{n^2}\right)$$

$$+ \mathbb{E}(\bar{T}_n + \mu_n - \mu_{n+1} + 1)^m \frac{(n - 3(\bar{T}_n + \mu_n))(n - 3(\bar{T}_n + \mu_n) - 1)}{n^2}.$$

From this, by expanding what is inside the means by the binomial theorem, collecting all terms \bar{T}_n^j and subtracting $(1-3m/n)^2\phi_{n,m}$, we see that

$$\psi_{n,m} = \sum_{j=0}^{m+2} \phi_{n,j} \Lambda_j^{(m)}(n),$$

where $\Lambda_j^{(m)}(n)$ are rational functions in n whose coefficients are functions of m,j,μ_n and $\Delta_n=\mu_n-\mu_{n-1}$. Writing down the expressions for $\Lambda_j^{(m)}(n)$ explicitly using a computer algebra system (e.g. Maple), it turns out that $\Lambda_{m+2}^{(m)}(n)=\Lambda_{m+1}^{(m)}(n)=\Lambda_m^{(m)}(n)=0$. Thus,

$$\psi_{n,m} = \sum_{i=0}^{m-1} \phi_{n,j} \Lambda_j^{(m)}(n)$$

as claimed.

Next, by using the expressions in Lemma 2 for μ_n and Δ_n , we see that $\Lambda_j^{(m)}(n)$ are rational functions in n whose coefficients just depend on m, j and whose denominators have a degree at least as large as that of the numerators. Consequently,

$$\Lambda_j(n) \sim \sum_{\ell=0}^{\infty} \frac{\lambda_{j,\ell}}{n^{\ell}}, \qquad (n \to \infty)$$

and doing again explicit computations with a computer algebra system, we obtain that $\lambda_{m-1,0}=0$ and that $\lambda_{m-2,0}$ is as claimed.

Note that the above recurrence has the (general) form

$$\phi_{n+1} = \left(1 - \frac{\kappa}{n}\right)^2 \phi_n + \psi_n, \qquad (n \ge \kappa + 1)$$
(6)

with a suitable initial value $\phi_{\kappa+1}$, where $\kappa \in \mathbb{N}$ and $\{\psi_n\}_{n \geq \kappa+1}$ is a given sequence. We need a general result for such a sequence. (This result was also implicitly contained in [1].)

Lemma 4. Assume that ϕ_n satisfies (6). If $\psi_n \sim cn^{\alpha}$ with $\alpha > -2\kappa - 1$ a real number, then

$$\phi_n \sim \frac{c}{2\kappa + \alpha + 1} n^{\alpha + 1}, \qquad (n \to \infty).$$

Remark 1. Throughout the paper, the notation $f(n) \sim cg(n)$ (with g(n) > 0) means that f(n) = cg(n) + o(g(n)). (Note that this is the usual meaning if $c \neq 0$; however, if c = 0, then it means that f(n) = o(g(n)).)

Proof. Iterating (6) gives the solution

$$\phi_n = \binom{n-1}{\kappa}^{-2} \left(\psi_{\kappa+1} + \sum_{\ell=\kappa+1}^{n-1} \binom{\ell}{\kappa}^2 \psi_\ell \right) \tag{7}$$

Note that

$$\binom{\ell}{\kappa}^2 \sim \frac{\ell^{2\kappa}}{\kappa!^2}, \qquad (\ell \to \infty).$$
 (8)

Thus, if $\psi_n \sim cn^{\alpha}$, then

$$\psi_{\kappa+1} + \sum_{\ell=\kappa+1}^{n-1} {\ell \choose \kappa}^2 \psi_{\ell} \sim \frac{c}{\kappa!^2} \sum_{\ell=\kappa+1}^{n-1} \ell^{2\kappa+\alpha} \sim \frac{c}{\kappa!^2 (2\kappa+\alpha+1)} n^{2\kappa+\alpha+1}.$$

Plugging this into (7) and using once more (8) gives the claimed result.

Applying the last result to the recurrence for the central moments (Lemma 3) and using induction gives the following asymptotic result for all central moments of T_n . (This method is sometimes refered to as *moment-pumping* in the literature; see Section VII.10.1 in [9].)

Proposition 1. As $n \to \infty$, the central moments of T_n satisfy

$$\mathbb{E}\left((T_n - \mu_n)^m\right) \sim g_m \left(\frac{24}{637}\right)^{m/2} n^{m/2}.$$

Here, g_m denotes the m-th moment of the standard normal distribution, i.e.,

$$g_m = \mathbb{E}(N(0,1)^m) = \begin{cases} \frac{m!}{2^{m/2}(m/2)!}, & \text{if } m \text{ is even}; \\ 0, & \text{if } m \text{ is odd.} \end{cases}$$
(9)

Proof. The claim (trivially) holds for m=0 and m=1. Next, we assume that the claim holds for all m'< m. In order to show it for m, note that from the induction hypothesis, we have for $\psi_{n,m}$ from Lemma 3:

$$\psi_{n,m} \sim {m \choose 2} \times \frac{24}{49} \times g_{m-2} \left(\frac{24}{637}\right)^{m/2-1} n^{m/2-1}.$$

Applying Lemma 4, we obtain that

$$\phi_{n,m} \sim {m \choose 2} \times \frac{24}{49} \times \frac{g_{m-2}}{6m + m/2} \left(\frac{24}{637}\right)^{m/2-1} n^{m/2}$$
$$\sim (m-1)g_{m-2} \left(\frac{24}{637}\right)^{m/2} n^{m/2}$$

from which the claimed result follows since $(m-1)g_{m-2} = g_m$.

Theorem 1 follows now from the last proposition by the Fréchet-Shohat Theorem; see, e.g., Section 5.30 in [2].

3 Patterns of Height 2

In this section, we prove Theorem 2. This is done in the three paragraphs below, one for each of the three cases in Theorem 2. The proof proceeds along similar lines as the proof from the previous section. In addition, it makes use of the expansions from Proposition 1 for the moments of the number of tridents which imply that

$$\mathbb{E}(T_n^m) \sim \mu_n^m \sim \frac{n^m}{7^m}, \qquad (n \to \infty)$$
 (10)

and of the following asymptotics of the factorial moments of the number of cherries

$$\mathbb{E}(C_n^{\underline{m}}) := \mathbb{E}(C_n(C_n - 1) \cdots (C_n - m + 1)) \sim \frac{1}{4^m}, \qquad (n \to \infty)$$
(11)

which was used in [1] to prove (1).

Degenerate Limit Laws. We only consider the pattern in Figure 3-(a-i); the other pattern whose limit law is degenerate, namely the one in Figure 3-(a-ii), is treated similarly. Our method below is slightly more general than needed; the reason for this is that the other cases from Theorem 2 are proved with similar arguments (and in these cases, the generality below is needed).

We consider the pattern in Figure 3-(a-i) (called a pattern of type A in the sequel) together with a cherry which is not contained in a pattern of type A (called a pattern of type B in the sequel). Assume that a random ranked tree-child network with n leaves contains a pattern of type A and b pattern of type B, respectively. Note that each external lineage belongs either exactly to a pattern of type A or a pattern of type B or to neither of these patterns (such a lineage is called a pattern of type B in the sequel). We now carefully list what happens with the number of patterns of type B and type B if either a branching or a reticulation event is added in the next step of the forward construction that was described at the beginning of the last section.

First, if a branching event is added, then we have the following cases.

	type A	type B	probability
tuna A	-1	+2	a/n^2
type A	0	0	$2a/n^2$
type B	+1	-1	$2b/n^2$
type C	0	+1	$(n-3a-2b)/n^2$

Table 1: The change of the number of patterns of type A and type B (first and second column) if a branching event is attached to an external lineage belonging to a pattern of type A, type B or type C (rows). Here, a and b denote the number of patterns of type A and B, respectively. The probability for each case is given in the third column if one starts with a ranked tree-child network with n leaves (and thus the probability of picking a fixed external lineage is $1/n^2$).

For instance, if the branching event is attached to an external lineage from a pattern of type A and that lineage does not belong to the cherry in that pattern, then two patterns of type B are created whereas one pattern of type A was destroyed; this is the first sub-row of the first row in the above table and the probability that this happens is given by the number of possible choices of such a lineage (a) divided by the number of choices of a pair of two external lineages (n^2) . Likewise, the second sub-row of the first row is the case where the branching event is attached to an external lineage from a pattern of type A where this lineage now belongs to the cherry of that pattern. Similarly, the remaining rows are explained.

Next, if a reticulation event is added, then we have the cases listed in Table 2.

For instance, the first sub-row of the sixth row of this column is explained as follows: if the reticulation event is attached to an external lineage belonging to the cherry of a pattern of type A and an

	type A	type B	probability
\overline{A}	-1	0	$6a/n^2$
	-2	0	$4a(a-1)/n^2$
A & A	-2	+1	$4a(a-1)/n^2$
	-2	+2	$a(a-1)/n^2$
B	0	-1	$2b/n^2$
B & B	0	-2	$4b(b-1)/n^2$
C & C	0	0	$(n-3a-2b)(n-3a-2b-1)/n^2$
A & B	-1	-1	$8ab/n^2$
дαД	-1	0	$4ab/n^2$
A & C	-1	0	$4a(n-3a-2b)/n^2$
	-1	+1	$2a(n-3a-2b)/n^2$
B & C	0	-1	$4b(n-3a-2b)/n^2$

Table 2: Columns: The change of the number of patterns of type A (first column) and type B (second column); the probabilities of these changes are contained in the last column. Rows: a single letter means that both external lineages are picked from a pattern of that type; two letters mean that the external lineages are chosen from (different) patterns of these two types.

external lineage from a pattern of type B, then a pattern of type A and type B is destroyed (and no new pattern of type B is created as happens if the third external lineage from the pattern of type A is chosen). The probability that this happens is given by the number of choices of the external lineages divided by n^2 ; the number of choices equals $2 \cdot 2 \cdot 2 \cdot ab$ since once the patterns of type A and B are chosen (ab choices) there are 2 choices for the external lineages in the pattern of type A and B in the pattern of type B; moreover, the factor 2 comes from symmetry. Similarly, the other rows are explained.

Note that Table 1 and Table 2 give the transition probabilities of the Markov chain (X_n, \tilde{C}_n) where X_n and \tilde{C}_n are the number of patterns of type A and type B, respectively, in a random ranked tree-child network with n leaves. With these probabilities, we obtain the following result.

Lemma 5. Let X_n be the number of occurrences of the pattern from Figure 3-(a-i) in a random ranked tree-child network with n leaves. Then,

$$\mathbb{E}(X_{n+1}) = \left(1 - \frac{3}{n}\right)^2 \mathbb{E}(X_n) + \frac{2\mathbb{E}(C_n)}{n^2}.$$
(12)

Proof. For X_n and \hat{C}_n (see the paragraph proceeding the lemma), we have

$$\mathbb{E}(X_{n+1}) = \left(1 - \frac{6}{n} + \frac{11}{n^2}\right) \mathbb{E}(X_n) + \frac{2\mathbb{E}(\tilde{C}_n)}{n^2}.$$
 (13)

Note that $C_n = X_n + \tilde{C}_n$. Consequently, we obtain the claimed recurrence from the above one by replacing $\tilde{C}_n = C_n - X_n$.

Remark 2. Note that for (13), we in fact only need the first columns of Table 1 and Table 2. However, all columns are needed for the patterns below.

The last lemma now implies the limit law result from Theorem 2-(a).

Proof of Theorem 2-(a) for the pattern in Figure 3-(a-i). Recurrence (12) has the form (6) with

$$\psi_n = \frac{2\mathbb{E}(C_n)}{n^2} \sim \frac{1}{2n^2},$$

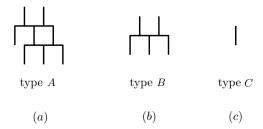


Figure 4: (a) The pattern from Figure 3-(b-iv); (b) A trident which is not contained in a pattern from (a); (c) The remaining external lineages.

where the last step follows from (11). Applying Lemma 4 gives

$$\mathbb{E}(X_n) \sim \frac{1}{10n}$$

which implies the claimed result.

Poisson Limit Laws. Here, we consider the patterns from Figure 3-(b). Since the proof for all patterns except for the pattern from Figure 3-(b-i) is the same, we only give details for one of these four patterns, namely, the pattern in Figure 3-(b-iv).

Similarly to the treatment of the pattern from the previous paragraph, we use the types of patterns depicted in Figure 4. Note that each external lineage from a ranked tree-child network belongs to exactly one of these types.

Assume now that a ranked tree-child network contains a patterns of type A and b patterns of type B. Then, we again consider the changes and corresponding probabilities of these numbers when a branching event or reticulation event is added in the forward construction; see Table 3 and Table 4. This again gives the transition probabilities of a Markov chain which can be used to compute mixed moments.

	type A	type B	probability
	-1	0	$3a/n^2$
A	-1	+1	a/n^2
B	0	-1	$3b/n^2$
C	0	0	$(n-4a-3b)/n^2$

Table 3: The change of the number of patterns of type A and type B (see Figure 4) when the next event is a branching event.

Lemma 6. Let X_n be the number of occurrences of the pattern from Figure 3-(b-iv) in a random ranked tree-child network with n leaves. Then, for all $r, s \ge 0$, we have

$$\mathbb{E}(X_{n+1}^{\underline{r}}T_{n+1}^s) = \left(1 - \frac{4r + 3s}{n}\right)^2 \mathbb{E}(X_n^{\underline{r}}T_n^s) + \frac{4r}{n^2} \mathbb{E}(X_n^{\underline{r}-1}T_n^{s+1}) - \frac{4r(r-1)}{n^2} \mathbb{E}(X_n^{\underline{r}-1}T_n^s) + R_n,$$

where

$$R_n = \sum_{j=0}^{s-1} \left(\lambda_{j,0} + \frac{\lambda_{j,1}}{n} + \frac{\lambda_{j,2}}{n^2} \right) \mathbb{E}(X_n^r T_n^j).$$

Here, $\lambda_{j,i}$ are constants which only depend on r and s with $\lambda_{s-1,0} = s$.

	type A	type B	probability
	-1	+1	$8a/n^2$
A	0	0	$4a/n^2$
	-2	+1	$9a(a-1)/n^2$
A & A	-2	+2	$6a(a-1)/n^2$
	-2	+3	$a(a-1)/n^2$
\overline{B}	0	0	$2b/n^2$
D	+1	-1	$4b/n^2$
B & B	0	-1	$9b(b-1)/n^2$
C & C	0	+1	$(n-4a-3b)(n-4a-3b-1)/n^2$
A & B	-1	0	$18ab/n^2$
A & D	-1	+1	$6ab/n^2$
A & C	-1	+1	$6a(n-4a-3b)/n^2$
	-1	+2	$2a(n-4a-3b)/n^2$
B & C	0	0	$6b(n-4a-3b)/n^2$

Table 4: The change of the number of patterns of type A and type B (see Figure 4) when the next event is a reticulation event.

Proof. Assume that $X_n = c$ and $T_n = d$. Then, we have c patterns of type A and d - c patterns of type B. Using the cases from Table 3 and Table 4, we can write $X_{n+1}^r T_{n+1}^s$ given $X_n = c$ and $T_n = d$ as a sum of terms $(X_n + k)^r (T_n + \ell)^s$ which are multiplied with the probabilities of every case and where $k \in \{-2, -1, 0, 1\}$ is the value from the first column and $\ell \in \{-1, 0, 1\}$ is the sum of the values of the first and second column for every case. Next, we replace $(X_n + k)^r$ for k = -2 and k = -1 by

$$(X_n - 2)^{\underline{r}} = \frac{(X_n - r)(X_n - r - 1)}{X_n(X_n - 1)} X_n^{\underline{r}}, \qquad (X_n - 1)^{\underline{r}} = \frac{X_n - r}{X_n} X_n^{\underline{r}}$$

and for k = 1 by

$$(X_n+1)^{\underline{r}} = \frac{X_n+1}{X_n-r+1}X_n^{\underline{r}}.$$

Finally, we expand $(T_n + \ell)^s$ by the binomial theorem and simplify the sum of all terms of the same order in this expansion with Maple. (Note that since $\ell \in \{-1,0,1\}$ this only has to be done for the first three terms in the expansion; the other terms are the same only multiplied with different weights). This proves the claimed result.

We are now ready to prove the Poisson limit result for the pattern from Figure 3-(b-iv).

Proof of Theorem 2-(b) for the pattern in Figure 3-(b-iv). As above, let X_n denote the number of occurrences of the pattern from Figure 3-(b-iv) in a random ranked tree-child network with n leaves. We use induction to show that for all $r, s \ge 0$:

$$\mathbb{E}(X_n^r T_n^s) \sim \frac{n^s}{14^r 7^s}, \qquad (n \to \infty), \tag{14}$$

where the induction is with respect to the lexicographic order of (r, s).

Note that the base case, namely (0, s) with $s \ge 0$, is implied by (10).

Next, by the above lemma $\mathbb{E}(X_n^r T_n^s)$ satisfies a recurrence of the form (6) with all terms in ψ_n being of a smaller lexicographic order. Thus, by using the induction hypothesis,

$$\psi_n \sim \frac{4r}{n^2} \mathbb{E}(X_n^{r-1} T_n^{s+1}) + \lambda_{s-1,0} \mathbb{E}(X_n^r T_n^{s-1}) \sim \frac{8r + 7s}{14^r 7^s} n^{s-1}.$$

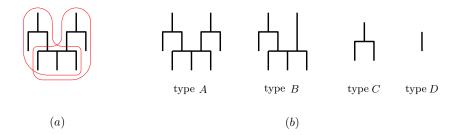


Figure 5: (a) The pattern of height 3 which contains two overlapping patterns from Figure 3-(b-i); (b) The types of patterns considered in the proof of the Poisson limit law for the pattern in Figure 3-(b-i); in order that every external lineage belongs exactly to one type, a pattern of type B is not allowed to be contained in a pattern of type A; also, the lineage in type D is not an external lineage in A, B or C.

The induction claim follows now from this by applying Lemma 4.

Finally, the claimed Poisson limit law for X_n follows from (14) by setting s=0 which gives in the limit the factorial moments of a Poisson distribution.

Next, we turn to the remaining pattern from Figure 3-(b), namely the pattern in Figure 3-(b-i). This pattern is different from the other patterns in Figure 3-(b) because two occurrences of this pattern in a ranked tree-child network might overlap; see Figure 5-(a). (For the pattern in this figure, we do not distinguish the ranks of the first two events.) Thus, we now need to consider patterns of types A-D in order to set up the Markov chain for proving the Poisson limit law for this pattern; see Figure 5-(b).

Assume that the number of patterns of type A, type B and type C in a ranked tree-child network with n leaves is given by a, b and c, respectively. Then, the changes and probabilities when adding one more event in the forward construction are listed in Table 5 and Table 6.

	type A	type B	type C	probability
	-1	0	+1	$3a/n^2$
A	-1	+1	+1	$2a/n^2$
\overline{B}	0	-1	+1	$4b/n^2$
\overline{C}	0	0	0	$2c/n^2$
\overline{D}	0	0	+1	$(n-5a-4b-2c)/n^2$

Table 5: The change of the number of patterns of type A, type B and type C (see Figure 5-(b)) when the next event is a branching event.

Using the transition probabilities from Table 5 and Table 6, we obtain now the following lemma.

Lemma 7. Denote by Y_n and X_n the number of occurrences of patterns of type A and type B, respectively, in a random ranked tree-child network with n leaves. Then, for $r, s, t \geq 0$, we have

$$\mathbb{E}(Y_{n+1}^{\underline{r}}\tilde{X}_{n+1}^{\underline{s}}C_{n+1}^{\underline{t}}) = \left(1 - \frac{5r + 4s + 2t}{n}\right)^{2} \mathbb{E}(Y_{n}^{\underline{r}}\tilde{X}_{n}^{\underline{s}}C_{n}^{\underline{t}}) + \frac{t}{n}\mathbb{E}(Y_{n}^{\underline{r}}\tilde{X}_{n}^{\underline{s}}C_{n}^{\underline{t}-1}) + \frac{4s}{n}\mathbb{E}(Y_{n}^{\underline{r}+1}\tilde{X}_{n}^{\underline{s}-1}C_{n}^{\underline{t}}) + \frac{4s}{n}\mathbb{E}(Y_{n}^{\underline{r}}\tilde{X}_{n}^{\underline{s}-1}C_{n}^{\underline{t}+1}) + \frac{R_{n}}{n^{2}},$$

$$(15)$$

where R_n is given by

$$\begin{split} &t(2-5r-4s-2t)\mathbb{E}(Y_n^{r}\tilde{X}_n^{\underline{s}}C_n^{\underline{t-1}}) + 4r\mathbb{E}(Y_n^{\underline{r-1}}\tilde{X}_n^{\underline{s}}C_n^{\underline{t+2}}) - 2s(1+10r+8s+4t)\mathbb{E}(Y_n^{\underline{r+1}}\tilde{X}_n^{\underline{s-1}}C_n^{\underline{t}}) \\ &+ 2st\mathbb{E}(Y_n^{\underline{r+1}}\tilde{X}_n^{\underline{s-1}}C_n^{\underline{t-1}}) - 8s\mathbb{E}(Y_n^{\underline{r}}\tilde{X}_n^{\underline{s-1}}C_n^{\underline{t+2}}) + 4s(2-5r-4s-2t)\mathbb{E}(Y_n^{\underline{r}}\tilde{X}_n^{\underline{s-1}}C_n^{\underline{t+1}}) \\ &+ 4s(s-1)\mathbb{E}(Y_n^{\underline{r+2}}\tilde{X}_n^{\underline{s-2}}C_n^{\underline{t}}) + 8s(s-1)\mathbb{E}(Y_n^{\underline{r+1}}\tilde{X}_n^{\underline{s-2}}C_n^{\underline{t+1}}). \end{split}$$

	type A	type B	type C	probability
\overline{A}	-1	0	0	$20an^2$
	-2	0	0	$9a(a-1)/n^2$
A & A	-2	+1	0	$12a(a-1)/n^2$
	-2	+2	0	$4a(a-1)/n^2$
B	0	-1	0	$12b/n^2$
B& B	0	-2	0	$16b(b-1)/n^2$
\overline{C}	0	0	-1	$2c/n^2$
C & C	+1	0	-2	$4c(c-1)/n^2$
D & D	0	0	0	$(n-5a-4b-2c)(n-5a-4b-2c-1)/n^2$
A & B	-1	-1	0	$24ab/n^2$
лαБ	-1	0	0	$16ab/n^2$
A & C	-1	+1	-1	$12ac/n^2$
A & C	-1	+2	-1	$8ac/n^2$
A & D	-1	0	0	$6a(n - 5a - 4b - 2c)/n^2$
л & D	-1	+1	0	$4a(n-5a-4b-2c)/n^2$
B & C	0	0	-1	$16bc/n^2$
B & D	0	-1	0	$8b(n - 5a - 4b - 2c)/n^2$
C & D	0	+1	-1	$4c(n-5a-4b-2c)/n^2$

Table 6: The change of the number of patterns of type A and type B (see Figure 5-(b)) when the next event is a reticulation event.

Proof. Using the results from Table 5 and Table 6, $\mathbb{E}(Y_{n+1}^{\underline{r}}\tilde{X}_{n+1}^{\underline{s}}C_{n+1}^{\underline{t}})$ given Y_n, \tilde{X}_n and C_n can be written as a sum of terms of the form

$$(Y_n+k)^{\underline{r}}(\tilde{X}_n+\ell)^{\underline{s}}(C_n+m)^{\underline{t}}$$

which are multiplied with the probabilities. Here, k, ℓ and m are suitable integers, e.g., for the contribution from the second sub-row of column A & C in Table 6, we have $k = -1, \ell = 2, m = -1$. Then, we rewrite, e.g., this term as

$$(Y_n - 1)^{\underline{r}} (\tilde{X}_n + 2)^{\underline{s}} (C_n - 1)^{\underline{t}} = \frac{(Y_n - r)(\tilde{X}_n + 2)(\tilde{X}_n + 1)(C_n - t)}{Y_n (\tilde{X}_n - s + 2)(\tilde{X}_n - s + 1)C_n} Y_n^{\underline{r}} \tilde{X}_n^{\underline{s}} C_n^{\underline{t}}$$

and similar for the other terms. The rest of the proof is just a long computation (which is best done with the help of Maple).

The last lemma implies the following result which contains the Poisson limit law for the pattern in Figure 3-(b-i).

Proposition 2. (a) Let Y_n be the number of occurrences of the pattern from Figure 5-(a) in a random ranked tree-child network with n leaves. Then,

$$Y_n \xrightarrow{L_1} 0, \qquad (n \to \infty).$$

(b) Let X_n be the number of occurrences of the pattern from Figure 3-(b-i) in a random ranked treechild network with n leaves. Then,

$$(X_n, C_n) \xrightarrow{d} (X, C), \qquad (n \to \infty),$$

where X and C are independent Poisson random variables with parameters 1/8 and 1/4, respectively.

Proof. We use induction with respect to the lexicographic order on (s, r, t) to show that for all $r, s, t \ge 0$:

$$\mathbb{E}(Y_n^r \tilde{X}_n^s C_n^t) \sim 0^r \cdot \left(\frac{1}{8}\right)^s \cdot \left(\frac{1}{4}\right)^t, \tag{16}$$

where \tilde{X}_n is the random variable from Lemma 7 and we use the convention that $0^0 := 1$. Note that the second, third and fourth term on the right hand side of (15) and all terms in R_n are of a smaller lexicographic order than (s, r, t). Also note that (15) has the form (6).

Now, first the induction base holds because of (11). Next, assume that the claim holds for all sequences (s', r', t') which are lexicographic smaller than (s, r, t). In order to prove the claim for (s, r, t), we make a case distinction.

First, if r > 0, then the induction hypothesis implies that (15) satisfies (6) with

$$\psi_n = o(1/n).$$

Thus, from Lemma 4, we obtain that $\mathbb{E}(Y_n^{\underline{r}}\tilde{X}_n^{\underline{s}}C_n^{\underline{t}})=o(1)$ which proves the claim in this case. Secondly, if r=0, then again by the induction claim, (15) is of the form (6) with

$$\psi_n \sim \frac{t}{n} \mathbb{E}(\tilde{X}_n^{\underline{s}} C_n^{t-1}) + \frac{4s}{n} \mathbb{E}(\tilde{X}_n^{\underline{s-1}} C_n^{t+1}) \sim \frac{8s + 4t}{8^s 4^t n}.$$

Thus, by Lemma 4

$$\mathbb{E}(\tilde{X}_{n}^{\underline{s}}C_{n}^{\underline{t}}) \sim \frac{1}{8^{s}4^{t}}.$$

which also proves the claim in this case.

Finally, observe that (16) implies part (a). Moreover, it also implies that

$$(\tilde{X}_n, C_n) \stackrel{d}{\longrightarrow} (\tilde{X}, C),$$

where \tilde{X} and C are independent Poisson random variables with parameters 1/8 and 1/4, respectively. Part (b) follows from this by part (a), the relation $X_n = \tilde{X}_n + 2Y_n$ and Slutsky's theorem.

Normal Limit Laws. In this paragraph, we consider the patterns in Figure 3-(c) which according to Theorem 2 are both normally distributed. We only give details for the pattern in Figure 3-(c-i), the other pattern in Figure 3-(c) is treated similarly.

First note that two of the patterns in Figure 3-(c-i) again can overlap in a ranked tree-child network; see Figure 6-(a). (We do not distinguish the ranks of the first two events in this figure.) Thus, similar to the pattern in Figure 3-(b-i), we consider four types of patterns in the sequel; see Figure 6-(b). Assume that a ranked tree-child network with n leaves contains a, b and c patterns of type A, B and C, respectively. We again have to list the changes and probabilities if one more event is attached in the forward construction, however, this time there are many cases. We list all of them in Tables 7-9.

Using these tables, we can first derive the means of the number of occurrences of the patterns from Figure 3-(c-i) and Figure 6-(a).

Lemma 8. Denote by X_n and Y_n the number of occurrences of the patterns from Figure 3-(c-i) and Figure 6-(a), respectively. Let $\rho_n := \mathbb{E}(X_n)$ and $\tau_n := \mathbb{E}(Y_n)$. Then,

$$\rho_{n+1} = \left(1 - \frac{5}{n}\right)^2 \rho_n + \frac{4}{n} \mathbb{E}(T_n) - \frac{12}{n^2} \mathbb{E}(T_n)$$

and

$$\tau_{n+1} = \left(1 - \frac{7}{n}\right)^2 \tau_n - \frac{4}{n^2} \mathbb{E}(T_n) + \frac{4}{n^2} \mathbb{E}(T_n^2).$$

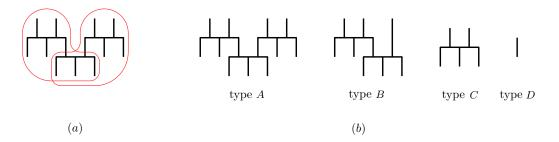


Figure 6: (a) The pattern of height 3 which contains two overlapping patterns from Figure 3-(c-i); (b) The types of pattern considered in the proof of the normal limit law for the pattern in Figure 3-(c-i); in order that every external lineage belongs exactly to one type, a pattern of type B (resp. C) is not allowed to be contained in a pattern of type A (resp. B and A); also, the lineage in type D is not an external lineage in A, B or C.

The solutions of the above two recurrences are given by

$$\rho_n = \frac{(1080n^5 - 16668n^4 + 96992n^3 - 261735n^2 + 319471n - 135654)n}{20790(n-1)(n-2)(n-3)(n-4)(n-5)}, \qquad (n \ge 6)$$
 (17)

and, for $n \geq 7$,

$$\tau_n = \frac{2(4290n^7 - 125730n^6 + 1509970n^5 - 9550275n^4 + 33968326n^3 - 66128140n - 24510098)n}{1576575(n-1)(n-2)(n-3)(n-4)(n-5)(n-6)(n-7)}.$$
 (18)

Proof. Assume that $Y_n = d$, $X_n = e$ and $T_n = f$. Then, we have d patterns of type A, e - 2d patterns of type B and f + e - d patterns of type C.

The recurrence for μ_n and ρ_n are derived by considering the transition probabilities from the Tables 7-9. Note that both recurrences are of type (6) whose exact solution is given by (7). Using the result from Lemma 2, a corresponding result for $\mathbb{E}(T_n^2)$ (best computed with Maple) and straightforward computations (again best done with Maple) gives the claimed results for ρ_n and τ_n .

	type A	type B	type C	probability
	-1	0	0	$3a/n^2$
A	-1	+1	0	$4a/n^2$
B	0	-1	0	$3b/n^2$
D	0	-1	+1	$2b/n^2$
\overline{C}	0	0	-1	$3c/n^2$
\overline{D}	0	0	0	$(n-7a-5b-3c)/n^2$

Table 7: The change of the number of patterns of type A, B and C (see Figure 6-(b)) when the next event is a branching event.

We next shift the means and derive the recurrence for the mixed moments.

Lemma 9. Denote by X_n and Y_n the number of occurrences of the patterns from Figure 3-(c-i) and Figure 6-(a), respectively, in a random ranked tree-child network with n leaves. Moreover, set $\mu_n := \mathbb{E}(T_n)$, $\rho_n := \mathbb{E}(X_n)$, $\tau_n := \mathbb{E}(Y_n)$ and $\bar{T}_n := T_n - \mu_n$, $\bar{X}_n := X_n - \rho_n$, $\bar{Y}_n := Y_n - \tau_n$. Then, for all $r, s, t \geq 0$, we have

$$\mathbb{E}(\bar{Y}_{n+1}^r \bar{X}_{n+1}^s \bar{T}_{n+1}^t) = \left(1 - \frac{7r + 5s + 3t}{n}\right)^2 \mathbb{E}(\bar{Y}_n^r \bar{X}_n^s \bar{T}_n^t) + R_n \tag{19}$$

	type A	type B	type C	probability
	-1	0	+1	$14a/n^2$
4	-1	0	+2	$8a/n^2$
A	-1	+1	0	$16a/n^2$
	-1	+1	+1	$4a/n^2$
	-1	0	0	$4a(a-1)/n^2$
	-2	0	+1	$a(a-1)/n^2$
A & A	-2	+1	0	$4a(a-1)/n^2$
лмл	-2 -2	+1	+1	$8a(a-1)/n^2$
		+2	0	$16a(a-1)/n^2$
	-2	+2	+1	$\frac{16a(a-1)/n^2}{8b/n^2}$
	0	0	0	$8b/n^2$
B	0	-1	+1	$10b/n^2$
	0	-1	+2	$2b/n^2$
	0	-1	0	$4b(b-1)/n^2$
	0	-1	+1	$8b(b-1)/n^2$
B & B	0	-2	+1	$b(b-1)/n^2$
$D \propto D$	0	-2	+2	$4b(b-1)/n^2$
	0	-2	+3	$4b(b-1)/n^2$
	+1	-2	0	$4b(b-1)/n^2$
C	0	0	0	$6c/n^2$
	0	0	-1	$c(c-1)/n^2$
C & C	0	+1	-2	$4c(c-1)/n^2$
	+1	0	-2	$4c(c-1)/n^2$
D & D	0	0	+1	$(n-7a-5b-3c)(n-7a-5b-3c-1)/n^2$

Table 8: The change of the number of patterns of type A, B and C (see Figure 6-(b)) when the next event is a reticulation event which is attached to one or two patterns of type X with $X \in \{A, B, C, D\}$.

with

$$R_{n} = \sum_{(s',r',t')} \mathbb{E}(\bar{Y}_{n}^{r'}\bar{X}_{n}^{s'}\bar{T}_{n}^{t'})\Lambda_{r',s',t'}(n), \tag{20}$$

where the sum runs over (s', r', t') which are of a smaller lexicographic order than (s, r, t) and $\Lambda_{r', s', t'}(n)$ admits the complete asymptotic expansion:

$$\Lambda_{r',s',t'}(n) \sim \sum_{\ell=0}^{\infty} \frac{\lambda_{r',s',t',\ell}}{n^{\ell}}, \qquad (n \to \infty).$$
 (21)

Moreover, all terms in (20) with $(r'+s'+t')/2-\ell \ge (r+s+t)/2-1$ are given by

$$\frac{4s}{n}\mathbb{E}(\bar{Y}_{n}^{r}\bar{X}_{n}^{s-1}\bar{T}_{n}^{t+1}) + \frac{8r}{7n}\mathbb{E}(\bar{Y}_{n}^{r-1}\bar{X}_{n}^{s}\bar{T}_{n}^{t+1}) \\
+ \binom{r}{2}\frac{80092}{540225}\mathbb{E}(\bar{Y}_{n}^{r-2}\bar{X}_{n}^{s}\bar{T}_{n}^{t}) + \binom{s}{2}\frac{21916}{29645}\mathbb{E}(\bar{Y}_{n}^{r}\bar{X}_{n}^{s-2}\bar{T}_{n}^{t}) + \binom{t}{2}\frac{24}{49}\mathbb{E}(\bar{Y}_{n}^{r}\bar{X}_{n}^{s}\bar{T}_{n}^{t-2}) \\
- \frac{128}{539}st\mathbb{E}(\bar{Y}_{n}^{r}\bar{X}_{n}^{s-1}\bar{T}_{n}^{t-1}) - \frac{32}{343}rt\mathbb{E}(\bar{Y}_{n}^{r-1}\bar{X}_{n}^{s}\bar{T}_{n}^{t-1}) + \frac{712}{3773}rs\mathbb{E}(\bar{Y}_{n}^{r-1}\bar{X}_{n}^{s-1}\bar{T}_{n}^{t}). \tag{22}$$

Proof. Assume that Y_n, X_n and T_n are given. Then, using the cases listed in the Tables 7-9, we can write the conditional expectation of $\bar{Y}_{n+1}^r \bar{X}_{n+1}^s \bar{T}_{n+1}^t$ given Y_n, X_n and T_n as a sum of terms of the form

$$(\bar{Y}_n + \tau_n - \tau_{n+1} + k)^r (\bar{X}_n + \rho_n - \rho_{n+1} + \ell)^s (\bar{T}_n + \mu_n - \mu_{n+1} + m)^t$$
(23)

	type A	type B	type C	probability
	0	-1	0	$8ab/n^2$
	-1	-1	+1	$2ab/n^2$
	-1	-1	+2	$4ab/n^2$
A & B	-1	0	0	$8ab/n^2$
	-1	0	+1	$16ab/n^2$
	-1	0	+2	$16ab/n^2$
	-1	+1	0	$16ab/n^2$
	0	0	-1	$8ac/n^2$
	-1	0	0	$2ac/n^2$
A & C	-1	+1	-1	$8ac/n^2$
	-1	+1	0	$8ac/n^2$
	-1	+2	-1	$16ac/n^2$
	-1	0	+1	$2a(n-7a-5b-3c)/n^2$
A & D	-1	+1	0	$4a(n-7a-5b-3c)/n^2$
	-1	+1	+1	$8a(n-7a-5b-3c)/n^2$
	0	-1	0	$2bc/n^2$
	0	-1	+1	$4bc/n^2$
B & C	0	0	-1	$8bc/n^2$
	0	0	0	$8bc/n^2$
	+1	-1	-1	$8bc/n^2$
B & D	0	-1	+1	$2b(n-7a-5b-3c)/n^2$
	0	-1	+2	$4b(n-7a-5b-3c)/n^2$
	0	0	0	$4b(n-7a-5b-3c)/n^2$
C : D	0	0	0	$2c(n-7a-5b-3c)/n^2$
C & D	0	+1	-1	$4c(n-7a-5b-3c)/n^2$

Table 9: The change of the number of patterns of type A, B and C (see Figure 6-(b)) when the next event is a reticulation event which is attached to a pattern of type X and a pattern of type Y with $(X,Y) \in \{(A,B),(A,C),(A,D),(B,C),(B,D),(C,D)\}.$

multiplied with the probabilities from the Tables 7-9 (where $a=\bar{Y}_n+\tau_n, b=\bar{X}_n+\rho_n-2(\bar{Y}_n+\tau_n), c=\bar{T}_n+\mu_n-\bar{X}_n-\rho_n+\bar{Y}_n+\tau_n$). Here, k,ℓ,m are integers depending on the case considered. For convenience, we call this sum S in the sequel.

Now, use the expansion:

$$(\bar{X}_n + \rho_n - \rho_{n+1} + \ell)^s = \sum_{j=0}^s {s \choose j} \bar{X}_n^j (\rho_n - \rho_{n+1} + \ell)^{s-j}.$$
 (24)

First, by replacing the middle term in (23) by \bar{X}_n^s (the first term in the expansion (24)) and using Maple to sum up all these terms multiplied with their probabilities (which contain at most \bar{X}_n^2), we find that \bar{X}_n^{s+2} and \bar{X}_n^{s+1} do not appear in this sum. Likewise, by replacing the middle term in (23) by $s\bar{X}_n^{s-1}(\rho_n-\rho_{n+1}+\ell)$ (the second term in the expansion (24)), we see that \bar{X}_n^{s+1} does not appear. Thus, the highest power of \bar{X}_n in the sum S is \bar{X}_n^s . Next, by collecting these highest terms and repeating the above argument with the first term in (23), we see that terms with $\bar{Y}_n^{r+2}\bar{X}_n^s$ and $\bar{Y}_n^{r+1}\bar{X}_n^s$ do not occur in S. Finally, a similar line of reasoning shows that terms with $\bar{Y}_n^r\bar{X}_n^s\bar{T}_n^{t+2}$ and $\bar{Y}_n^r\bar{X}_n^s\bar{T}_n^{t+1}$ do not appear in S as well. Overall, this shows that the sum in (20) is over the indicated range.

Next, the claimed expansion for $\Lambda_{r',s',t'}(n)$ follows by expanding $\tau_n - \tau_{n+1}$, $\rho_n - \rho_{n+1}$ and $\mu_n - \mu_{n+1}$ (see (5), (17) and (18), respectively; note that these expansions are all of the form (21)) and pointing

out that the probabilities might contain factors of the form τ_n^2 , ρ_n^2 , μ_n^2 , $\tau_n\rho_n$, $\tau_n\mu_n$, or $\rho_n\mu_n$ which are however divided by n^2 and thus expanding them gives also terms of the form (21).

Finally, in order to find all terms with $(r'+s'+t')/2-\ell \geq (r+s+t)/2-1$, we proceed as follows: if we expand the first factor in (23) and retain only the terms which contain $\bar{Y}_n^r, \bar{Y}_n^{r-1}, \bar{Y}_n^{r-2}, \bar{Y}_n^{r-3}$ and \bar{Y}_n^{r-4} , then we see that we only lose terms $\bar{Y}_n^{r'}\bar{X}_n^{s'}\bar{T}_n^{t'}$ in S with

$$(r' + s' + t')/2 - \ell \le (r' + s' + t')/2 \le (r - 5 + s + t + 2)/2 < (r + s + t)/2 - 1.$$

Similarly, we only lose smaller order terms when we just keep the terms with $\bar{X}_n^s,\ldots,\bar{X}_n^{s-4}$ and the terms with $\bar{T}_n^t,\ldots,\bar{T}_n^{t-4}$ in the expansion of the second and third factor in (23), respectively. Thus, we only need to retain a fixed number (which does not depend on r,s and t) of terms in each of the terms of (23) from S. Then, the rest of the computation can then be done with Maple.

The recurrence from the above lemma can now be used to prove the normal limit law of the pattern in Figure 3-(c-i) (which completes the proof of Theorem 2). In fact, we have a more general result.

Proposition 3. Let the notation be as in Lemma 9. Then, as $n \to \infty$,

$$\frac{1}{n}(Y_n - \mathbb{E}(Y_n), X_n - \mathbb{E}(X_n), T_n - \mathbb{E}(T_n)) \xrightarrow{d} N(\mathbf{0}, \Sigma),$$

where $N(\mathbf{0}, \Sigma)$ denotes a trivariate normal distribution with mean vector $\mathbf{0}$ and covariance matrix

$$\Sigma = \begin{pmatrix} \frac{1002796}{203664825} & \frac{433528}{62537475} & -\frac{32}{13377} \\ \frac{433528}{62537475} & \frac{4575916}{137582445} & -\frac{608}{119119} \\ -\frac{32}{13377} & -\frac{608}{119119} & \frac{24}{637} \end{pmatrix}.$$

Proof of Proposition 3. We use induction with respect to the lexicographic order of (s, r, t) to show that for all $r, s, t \ge 0$:

$$\mathbb{E}(\bar{Y}_n^r \bar{X}_n^s \bar{T}_n^t) \sim c_{r,s,t} n^{(r+s+t)/2},$$

where $c_{r,s,t} := \mathbb{E}(N_1^r N_2^s N_3^t)$ with $N = (N_1, N_2, N_3)$ the trivariate normal distribution with mean vector $\mathbf{0}$ and covariance matrix Σ .

First, the base case is implied by Proposition 1. Thus, we may assume that the claim holds for all sequences (s', r', t') which are lexicographic smaller than (s, r, t).

In order to prove the claim for (s, r, t), we observe that (19) has the form (6) with the sequence ψ_n satisfying $\psi_n \sim \tilde{c}_{r,s,t} n^{(r+s+t)/2-1}$ where

$$\tilde{c}_{r,s,t} := 4sc_{r,s-1,t+1} + \frac{8r}{7}c_{r-1,s,t+1} + \binom{r}{2}\frac{80092}{540225}c_{r-2,s,t} + \binom{s}{2}\frac{21916}{29645}c_{r,s-2,t} + \binom{t}{2}\frac{24}{49}c_{r,s,t-2} - \frac{128}{539}stc_{r,s-1,t-1} - \frac{32}{343}rtc_{r-1,s,t-1} + \frac{712}{3773}rsc_{r-1,s-1,t}.$$

$$(25)$$

Now, recall that by Isserlis' theorem [16], we have

$$c_{r,s-1,t+1} = \sum_{\mathcal{P}} \prod_{\{P_i,P_j\} \in \mathcal{P}} \operatorname{Cov}(P_i, P_j),$$

where the sum runs over all partitions of the multiset $\{N_1,\ldots,N_1,N_2,\ldots,N_2,N_3,\ldots,N_3\}$ into pairs where N_1 is repeated r times, N_2 is repeated s-1 times and N_3 is repeated t+1 times. By fixing one N_3 and considering its pairing with all other elements, we obtain that

$$c_{r,s-1,t+1} = t\sum_{3,3}c_{r,s-1,t-1} + (s-1)\sum_{3,2}c_{r,s-2,t} + r\sum_{3,1}c_{r-1,s-1,t}$$

Moreover, by a similar argument for $c_{r-1,s,t+1}$, we have

$$c_{r-1,s,t+1} = t\Sigma_{3,3}c_{r-1,s,t-1} + s\Sigma_{3,2}c_{r-1,s-1,t} + (r-1)\Sigma_{3,2}c_{r-2,s,t}.$$

Plugging this into (25), we obtain that

$$\tilde{c}_{r,s,t} = {r \choose 2} \frac{1002796}{7022925} c_{r-2,s,t} + {s \choose 2} \frac{4575916}{6551545} c_{r,s-2,t} + {t \choose 2} \frac{24}{49} c_{r,s,t-2} - \frac{608}{7007} stc_{r,s-1,t-1} - \frac{32}{637} rtc_{r-1,s,t-1} + \frac{433528}{2501499} rsc_{r-1,s-1,t}.$$
(26)

Next, again by Isserlis' theorem, we have the recurrences:

$$c_{r,s,t} = (r-1)\Sigma_{1,1}c_{r-2,s,t} + s\Sigma_{1,2}c_{r-1,s-1,t} + t\Sigma_{1,3}c_{r-1,s,t-1};$$

$$c_{r,s,t} = r\Sigma_{2,1}c_{r-1,s-1,t} + (s-1)\Sigma_{2,2}c_{r,s-2,t} + t\Sigma_{2,3}c_{r,s-1,t-1};$$

$$c_{r,s,t} = r\Sigma_{3,1}c_{r-1,s,t-1} + s\Sigma_{3,2}c_{r,s-1,t-1} + (t-1)\Sigma_{3,3}c_{r,s,t-2}.$$

Multiplying the first by 29r/2, the second by 21s/2 and the third by 13t/2 gives as right-hand side exactly (26). Thus,

$$\tilde{c}_{r,s,t} = \left(\frac{29}{2}r + \frac{21}{2}s + \frac{13}{2}t\right)c_{r,s,t}.$$

Overall, we have shown that (19) has the form (6) with

$$\psi_n \sim \left(\frac{29}{2}r + \frac{21}{2}s + \frac{13}{2}t\right)c_{r,s,t}n^{(r+s+t)/2-1}.$$

The induction claim follows now from this by applying Lemma 4. This completes the proof.

4 Conclusion

The main purpose of this paper was to study the number of occurrences of patterns on the fringe of ranked tree-child networks. More precisely, we strengthened the weak law of large numbers for the number of tridents from [1] by proving a central limit theorem (which completed the classification of the limit laws of patterns of height 1) and studied the limit laws of all patterns of height 2. There are only three possible limit laws: normal, Poisson and degenerate; accordingly, pattern either occur frequently (normal pattern), sporadically (Poisson pattern) or not all (degenerate pattern). We think that this behavior persists for patterns of any height.

In fact, we can formulate a conjecture for the limit law of any fringe pattern which is defined as a connected substructure of a ranked tree-child network which has entirely evolved from a fixed set of lineages by consecutively adding branching and reticulation events. The limit law of such a pattern can be obtained recursively as follows.

Conjecture 1. Let F be a fringe pattern. Denote by P resp. P_1 and P_2 the patterns which are obtained from it by removing the last event. (Here, the second case is only possible if the last event is a reticulation event and the pattern gets disconnected when this event is removed.) Then, we have the following cases.

- (a) If P is a normal pattern, then F is a Poisson pattern; in all other cases for P, the pattern F is a degenerate pattern.
- (b) If P_1 and P_2 are both normal patterns, then F is also a normal pattern; if P_1 is a normal pattern and P_2 is a Poisson pattern or vice versa, then F is a Poisson pattern; in all remaining cases for P_1 and P_2 , F is a degenerate pattern.

This conjecture is easily seen to be consistent with the limit laws for the patterns from Figure 3; see Theorem 2. It is also consistent with the limit law results for the two patterns of height 3 above: the pattern from Figure 5-(a) was shown to be degenerate (see Proposition 2, (a)) and indeed the pattern splits into two Poisson patterns when the last event is removed; likewise, the pattern from Figure 6-(a) is a normal pattern (see Proposition 3) and it splits into two normal patterns when the last event is removed.

For the proof of the results in this paper (Theorem 1 and Theorem 2) we extended the approach from [1] which was based on coupling with a Markov chain and the method of moments. The method can be applied to prove further cases of the above conjecture; however, technical details become more and more demanding for patterns of increasing height. Thus, in order to proof the conjecture in its full generality, we think that a new (less computation-intensive) approach has to be devised.

We conclude by pointing out that one of the main contributions of the current study is that it constitutes the first such study for a class of phylogenetic networks. Indeed, it would be interesting to undertake similar studies for other classes of phylogenetic networks, e.g., the class of tree-child networks. However, for this class, almost nothing is known so far about the occurrence of patterns. In fact, the only result we are aware of was proved in [18] where the authors showed that the number of cherries is o(n) for almost all tree-child networks with n leaves (see also [5] for a refinement of this). Thus, a (wild) guess would be that the limit law of this pattern is again the Poisson law; however, tools for proving this (as well as deriving limit laws for other patterns) are completely lacking. We leave this as an open problem.

Acknowledgments

We thank Yu-Sheng Chang and Guan-Ru Yu for joining the discussion on the research which was presented in this paper.

Data Availability Statement

The data that support the findings of this study are openly available at https://github.com/tsancheng/Limit-Theorems-for-Patterns-in-Ranked-Tree-Child-Networks.git.

References

- [1] F. Bienvenu, A. Lambert, M. Steel (2022). Combinatorial and stochastic properties of ranked tree-child networks, *Random Struct. Algor.*, **60:4**, 653–689.
- [2] P. Billingsley. *Probability and Measure*, third edition, Wiley Series in Probability and Mathematical Statistics, A Wiley-Interscience Publication, John Wiley & Sons, Inc., New York, 1995.
- [3] G. Cardona and L. Zhang (2020). Counting tree-child networks and their subclasses, *J. Comput. Syst. Sci.*, **114**, 84–104.
- [4] H. Chang and M. Fuchs (2010). Limit theorems for patterns in phylogenetic trees, *J. Math. Biol.*, **60:4**, 481–512.
- [5] Y.-S. Chang, M. Fuchs, H. Liu, M. Wallner, G.-R. Yu. Enumeration of *d*-combining tree-child networks, submitted.
- [6] K. P. Choi, G. Kaur, T. Wu (2021). On asymptotic joint distributions of cherries and pitchforks for random phylogenetic trees, *J. Math. Biol.*, **83:4**, Paper No. 40, 34 pp.

- [7] K. P. Choi, A. Thompson, T. Wu (2020). On cherry and pitchfork distributions of random rooted and unrooted phylogenetic trees, *Theor. Popul. Biol.*, **132**, 92–104.
- [8] F. Disanto and T. Wiehe (2013). Exact enumeration of cherries and pitchforks in ranked trees under the coalescent model, *Math. Biosci.*, **242:2**, 195–200.
- [9] P. Flajolet and R. Sedgewick. *Analytic Combinatorics*, 1st edition, Cambridge University Press, Cambridge, 2009.
- [10] M. Fuchs, H. Liu, G.-Ru. Yu. A short note on the exact counting of tree-child networks, arXiv:2110.03842.
- [11] [dataset]M. Fuchs, H. Liu, T.-C. Yu (2023). https://github.com/tsancheng/Limit-Theorems-for-Patterns-in-Ranked-Tree-Child-Networks.git.
- [12] M. Fuchs, G.-R. Yu, L. Zhang (2021). On the asymptotic growth of the number of tree-child networks, *European J. Combin.*, **93**, 103278, 20pp.
- [13] M. Fuchs, G.-R. Yu, L. Zhang (2022). Asymptotic enumeration and distributional properties of galled networks, *J. Comb. Theory Ser. A.*, **189**, 105599, 28 pages.
- [14] A. D. M. Gunawan, J. Rathin, L. Zhang (2020). Counting and enumerating galled networks, *Discrete Appl. Math.*, **283**, 644–654.
- [15] C. Holmgren C and S. Janson (2015). Limit laws for functions of fringe trees for binary search trees and recursive trees, *Electron. J. Probab.*, **20**, 1–51.
- [16] L. Isserlis (1918). On a formula for the product-moment coefficient of any order of a normal frequency distribution in any number of variables, *Biometrika*, **12** (1–2), 134–139.
- [17] G. Kaur, K. P. Choi, T. Wu (2023). Distributions of cherries and pitchforks for the Ford model, *Theoret. Population Biol.*, **149**, 27–38.
- [18] C. McDiarmid, C. Semple, D. Welsh (2015). Counting phylogenetic networks, *Ann. Comb.*, **19:1**, 205–224.
- [19] A. McKenzie and M. A. Steel (2000). Distributions of cherries for two models of trees, *Math. Biosci.*, **164:1**, 81–92.
- [20] M. Pons and J. Batle (2021). Combinatorial characterization of a certain class of words and a conjectured connection with general subclasses of phylogenetic tree-child networks, *Scientific Reports*, **11**, Article number: 21875.
- [21] N. A. Rosenberg (2006). The mean and variance of the numbers of *r*-pronged nodes and *r*-caterpillars in Yule generated genealogical trees, *Ann. Comb.*, **10:1**, 129–146.
- [22] T. Wu and K. P. Choi (2016). On joint subtree distributions under two evolutionary models, *Theor. Popul. Biol.*, **108**, 13–23.